KMC (5306 TT) Investor Report for 1Q20

May, 2020



This meeting may contain forward-looking statements with respect to the financial condition, results of operations and business of the company. These forwardlooking statements represent the company's expectations or beliefs concerning future events and involve known and unknown risks and uncertainty that could cause actual results, performance or events to differ materially from those expressed. Certain statements, such as those that include the words "potential", "estimated", and similar expressions or variations on such expressions may be considered "forward-looking statements". Financial numbers in this report may include preliminary unaudited numbers or management accounts.



Agenda

- KMC Group
- Pursuit of Excellence
- ESG
- Financial Results



KMC Group

The Pursuit of Perfection

The foundation of KMC was initiated in 1977 with the purchase of several second-hand chain manufacturing machines by KMC founder, Charles Wu. At that time, it was the smallest chain manufacturer in the world, but with Charles determination and professionalism coupled with superior manufacturing processes ,KMC quickly became the market leader in chains.





Milestone





- 2012, Listed, start to Intergrade and Develop
- 2000, Global Operation
- 1989, Composition Cross-Straits
- 1986 started partnership with SHIMANO
- 1977, Established



Global Distribution



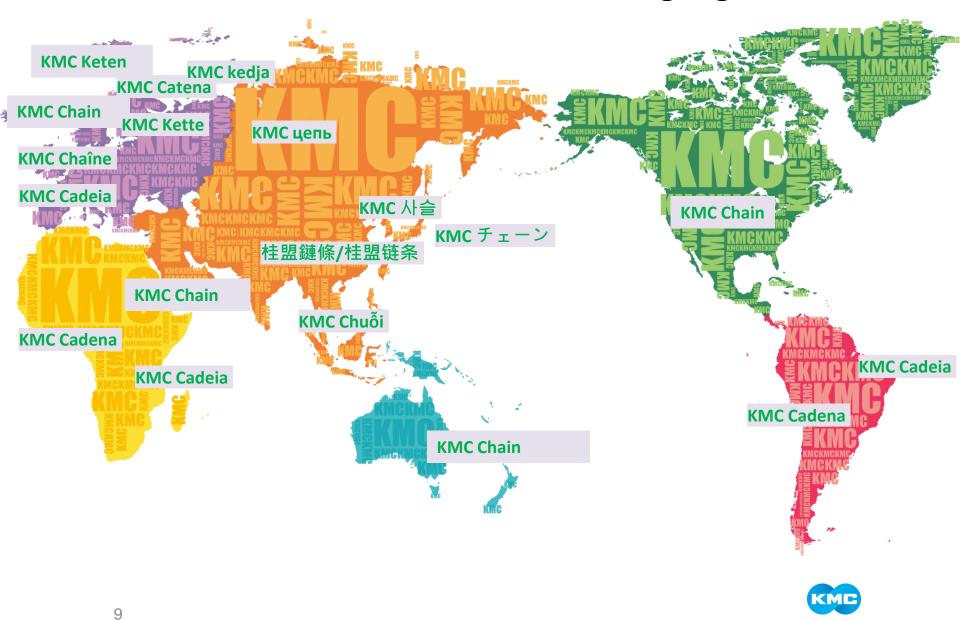


- ▼ Tainan, Taiwan
- **China Headquarters & Research Center** Suzhou, Jiangsu
- - Shenzhen x3
 - Suzhou x2
 - ⊚Tianjin x2
 - Vietnam

- **Global Services Centers**
 - ⊚Tainan, Taiwan
 - ⊚China, N.E.W.S
 - ⊚California, U.S.
 - Netherlands, Europe
 - Ho Chi Minh, Vietnam



KMC reaches over 150 countries in 13 languages



Global Strategy Partnership





KMC Group & its Business Units











Business of KMC Group

KMC

Bicycle Chain

Motorcycle Transmission

Automobile Timing System

Garage Door Opener

Taiwan

Netherland

Vietnam

Indonesia

Shenzhen

Shenzhen

Shenzhen

America

Suzhou

KMC

Tianjin

TEC

MAYA

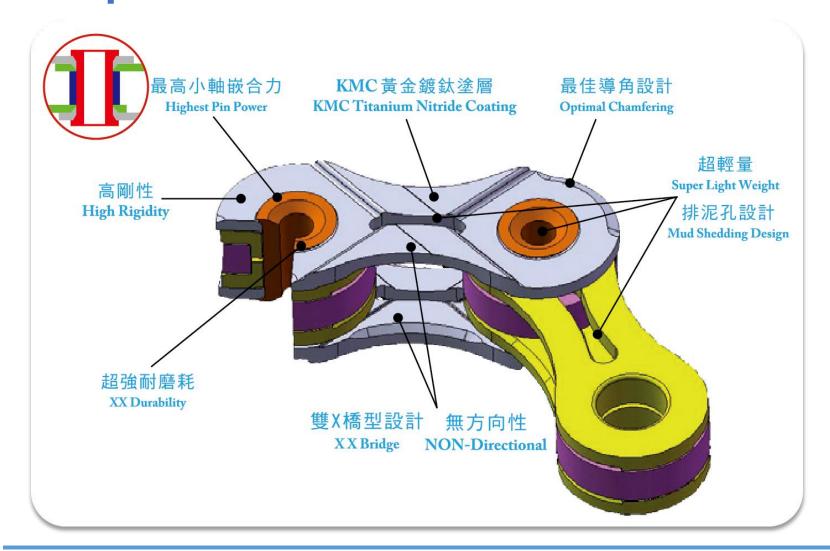
Taiwan





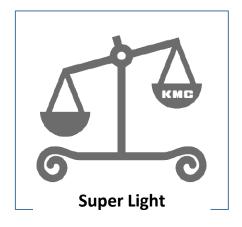
Pursuit of Excellence

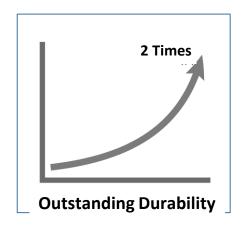
Unique KMC Chain

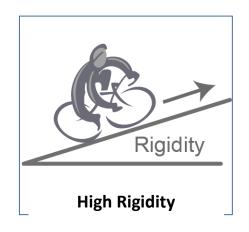




Why KMC Chain?

















5 Red Dot Awards in 3 years









CHAMPION STORY World Champions & Olympians

Steve Cummings

2017 British Nationals Road Champion 2016 Tour de France Stage 7 Winner

Edvald Boasson Hagen

2017 Tour de France Stage 19 Winner 2017 Norway National T/T Champion 2016 Norway National Road Champion

Jordan Sarrou

2017 UCI MTB World Cup XCO- DHI 3rd 2017 Cyprus Sunshine Cup Afxentia 2nd

Sabine Spitz (Wiawis bikes pro team)

2017 MTB Elite Women German National Champion 2017 UCI MTB Elite Women Marthon WORLD CHAMPIONSHIPS 2nd 2017 UCI MTB Elite Women World Cup 2nd London Olympics MTB Silver Medal

Connor Fields


2017 UCI BMX Men Elite Ranking 2nd 2017 UCI BMX Supercross World Cup Champion 2017 USA Cycling Elite National Championships 3rd **Joris Daudet**

2017 BMX French National Champion 2017 UCI BMX World Championships 3rd

Tracy Hannah

2017 UCI Downhill Women Elite Ranking 2nd 2017 UCI MTB Elite Women World Cup DHI Champion 2017 UCI MTB Elite Women World Championships DHI 3rd

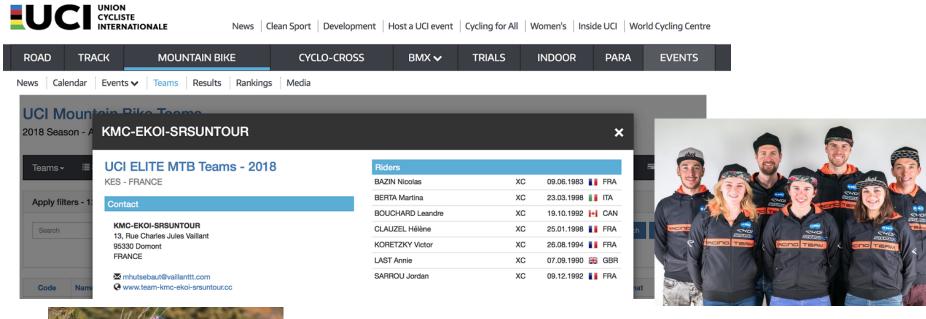
2017 UCI BMX Elite Women World Champion 2017 USA Cycling Elite Women National Champion







Sponsor KMC-EKOI-SRSUNTOUR













Environmental, Social and Governance(ESG)

THE GREEN PROMISE

永續經營的創新,留給孩子一顆綠色地球









The world's first chain manufacturer obtained Carbon Footprint Certification optimize the chain producing process, reduce the carbon footprint 第一家碳足跡認證製造商,優化生產流程,逐年減少碳排量

KMC相信,分享,是企業永續的關鍵



Kids 小騎士總動員

National Team 國手協育

Let's ride樂騎綠動

Charity 慈善公益

Helping hand 圓夢計畫

Dr. Chain 單車知識推行



Social Responsibility

Cycling is a life style for achieving health and happiness. In order to encourage more people to enjoy cycling, KMC promotes this exercise through experienced teaching, activity sponsorship, Dream-Maker Projects, and more.

Dream-Maker Sponsorship



Disabled Cyclist Around Taiwan



Yellow Ribbon Dream-Maker Projects



Bicycle Knowledge Propagation



Young Riders Training Projects

Social Responsibility

For a long time, KMC also cooperates with many foundations to promote cycling and art culture. These include,

KMC Passionate Cycling Sport Foundation
Passionate Cycling (Shenzhen) Sport Foundation

KMC Care and Public welfare Foundation













深圳市轉動熱情 體育基金會



Tainan Cycling Festival



Taiwanese Cycling Teams Sponsorship



Passion for Cycling



Earth Choir Sponsorship

Corporate Governance

Protecting Shareholder Rights and Interests and Treating Shareholders Equitably

- The candidate nomination system for election of all directors/supervisors
- Voted by poll at the annual general meeting and make the announcement at the same day
- Provide English documents at the annual general meeting
- The dividend shall be distributed in 30 days after the ex-dividend date

Increasing Information Transparency

- Provide corporate website in both Chinese and English.
- Disclose concrete business development plan, dividend policy and financial information
- Issue the English Annual Report
- Hold the investor conferences quarterly


Enhancing Board Composition and Operation

- Emphasize the independence of each director
- Convene at least six Board Meetings in every year.
- The average Board Meeting attendance rate is above 80%.
- Establish a specialized corporate governance secretary.

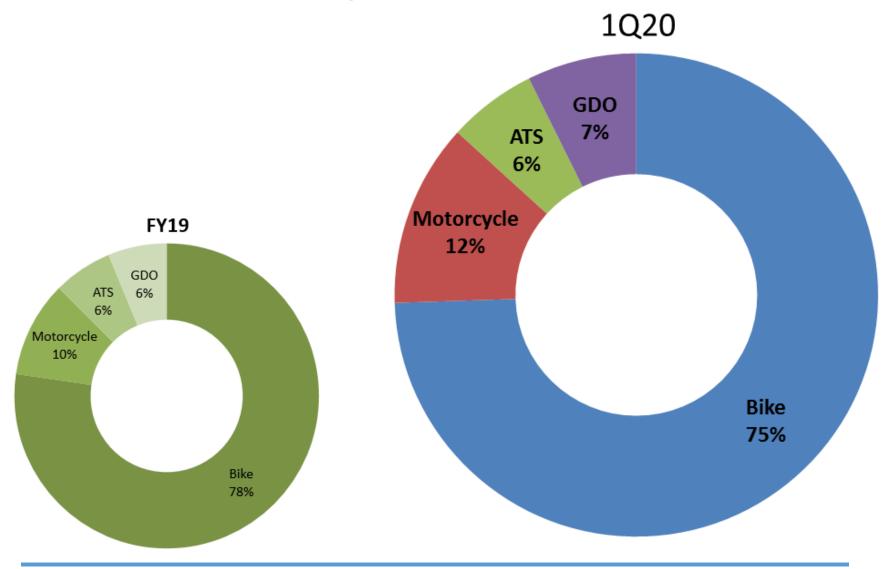
Putting Corporate Social Responsibility into Practice

- Adequate governance framework
- Set up a unit which is dedicated to promoting the company's ethical standards
- Protect and promote employee physical health and a safe work environment
- Establish multiple channels to communicate with stakeholders

Financial Result

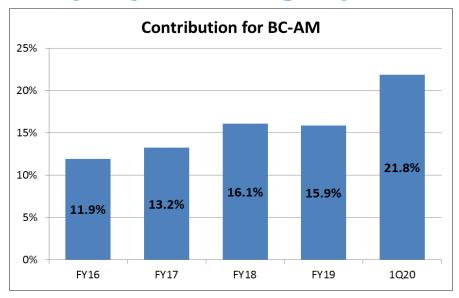


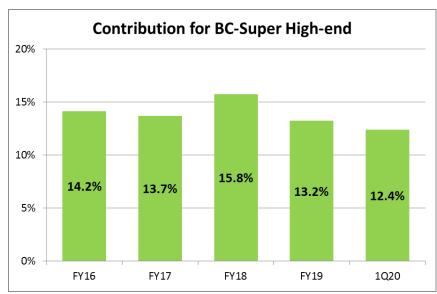
Contribution by BU

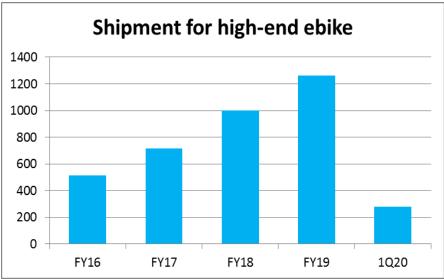


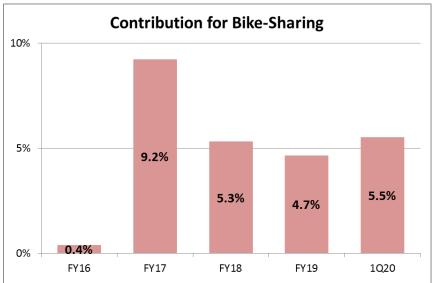


Key operating update for Bike Chain











簡要合併資產負債表(Consolidated Balance Sheet)

合併資產負債表Consolidated Balance Sheet (Audited)

新台幣百萬元/Unit:NT\$ million

| | with the Hayon of | | | | | | | | | | · · · · · · · · · · · · · · · · · · · | | |
|-----------|---|---|------|----------------------------|------|----------------------|------|--------|------|-------|---------------------------------------|-------|------|
| | | FY15 收購深圳桂盟 KMC-Shenzen consolidated | | FY16 收購蘇州桂盟 | | FY17 收購ATS&GDO | | FY18 | | FY19 | | 1Q20 | |
| | | | | | | | | | | | | , | |
| | | | | KMC-Suzhou consolidated | | ATS&GDO consolidated | | | | | | | |
| 現金及約當現金 | Cash and cash equivaler | 1,560 | 22% | 1,609 | 19% | 2,016 | 20% | 2,073 | 20% | 1,766 | 18% | 2,058 | 21% |
| 其他流動資產 | Other current assets | 1,520 | 22% | 1,969 | 23% | 2,255 | 22% | 2,367 | 23% | 2,307 | 23% | 2,072 | 21% |
| 固定資產 | Fixed assets | 2,476 | 36% | 2,959 | 35% | 3,172 | 31% | 3,174 | 31% | 3,072 | 31% | 3,008 | 30% |
| 其他資產 | Other assets | 1,412 | 20% | 2,029 | 24% | 2,629 | 26% | 2,572 | 25% | 2,816 | 28% | 2,763 | 28% |
| 資產總計 | Total Assets | 6,969 | 100% | 8,565 | 100% | 10,072 | 100% | 10,186 | 100% | 9,961 | 100% | 9,901 | 100% |
| | | | | | | | | | | | | | |
| 銀行借款 | Loan from bank | 1,249 | 18% | 3,095 | 36% | 3,485 | 35% | 3,712 | 36% | 3,353 | 34% | 3,180 | 32% |
| 其他及長期負債 | Other liabilities | 1,713 | 25% | 1,244 | 15% | 1,798 | 18% | 1,403 | 14% | 1,330 | 13% | 1,297 | 13% |
| 負債合計 | Total Liabilities | 2,962 | 43% | 4,340 | 51% | 5,283 | 52% | 5,115 | 50% | 4,683 | 47% | 4,477 | 45% |
| 股本 | Capital | 1,200 | 17% | 1,200 | 14% | 1,200 | 12% | 1,260 | 12% | 1,260 | 13% | 1,260 | 13% |
| 保留盈餘及其他 | Retained Earnings | 2,807 | 40% | 3,025 | 35% | 3,589 | 36% | 3,811 | 37% | 4,018 | 40% | 4,163 | 42% |
| 股東權益合計 | Total Equity | 4,007 | 57% | 4,225 | 49% | 4,789 | 48% | 5,071 | 50% | 5,278 | 53% | 5,423 | 55% |
| 負債及股東權益總計 | Liabilities and Equity | 6,969 | 100% | 8,565 | 100% | 10,072 | 100% | 10,186 | 100% | 9,961 | 100% | 9,901 | 100% |



簡要合併損益表(Consolidated Income Statement)

合併損益表Consolidated Income Statement(Audited)

新台幣百萬元/Unit:NT\$ million

| | | | | | | | | 5 140 | | | | | |
|------|------------------|--------|--------|--------------|------|--------------|------|--------------|------|-------|------|-------|------|
| | | FY15 | | FY16 | | FY17 | | FY18 | | FY19 | | 1Q20 | |
| | | 收購深5 | 圳桂盟 | 收購蘇州桂盟 | | 收購ATS&GDO | | | | | | | |
| | | KMC-Sh | | KMC-Suzhou | | ATS&GDO | | | | | | | |
| | | consol | idated | consolidated | | consolidated | | | | | | ı | |
| 營業收入 | Net Sales | 3,374 | 100% | 4,013 | 100% | 5,051 | 100% | 5,057 | 100% | 5,240 | 100% | 1,086 | 100% |
| 營業毛利 | Gross Profit | 1,298 | 38% | 1,792 | 45% | 2,122 | 42% | 2,139 | 42% | 2,143 | 41% | 454 | 42% |
| 營業利益 | Operating Profit | 753 | 22% | 1,094 | 27% | 1,320 | 26% | 1,226 | 24% | 1,254 | 24% | 264 | 24% |
| 淨利 | Net Income | 700 | 21% | 857 | 21% | 1,043 | 21% | 948 | 19% | 1,007 | 19% | 217 | 20% |
| 每股盈餘 | EPS(NT Dollars) | 6.22 | | 7.14 | | 8.28* | | 7.52 | | 8.00 | | 1.72 | |

^{*}追溯調整後EPS (Adjusted EPS)



其他重要財務資訊(Other Financial Result)

